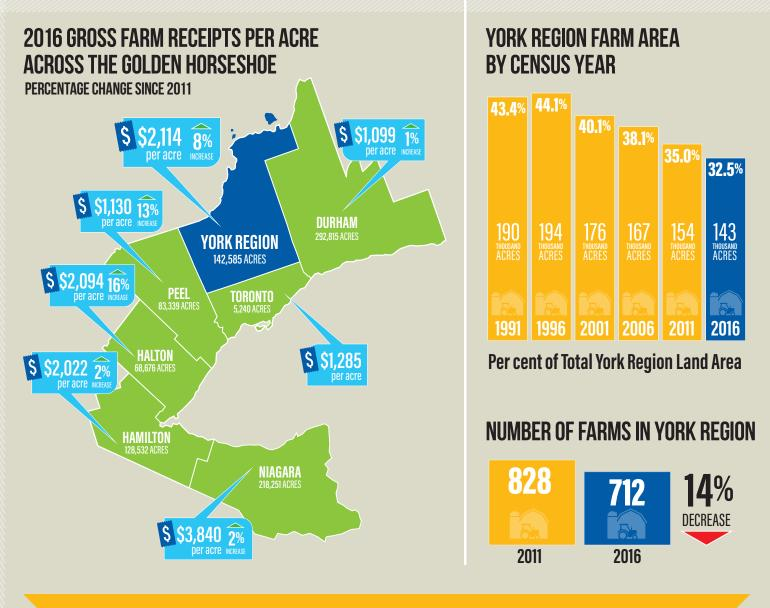
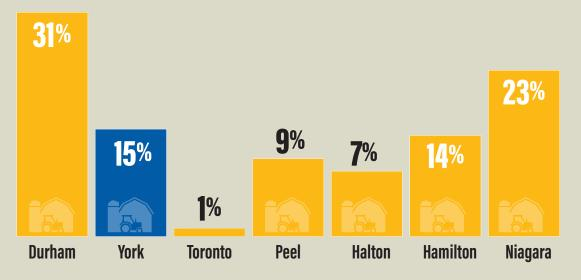


2016 Census Release - Agriculture



### **15 PER CENT** OF TOTAL FARMLANDS IN THE GOLDEN HORSESHOE ARE IN YORK REGION

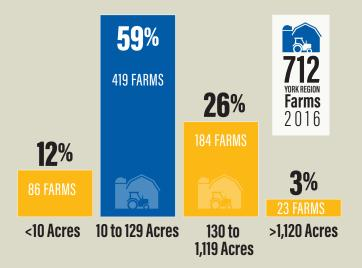
### **DISTRIBUTION OF FARMLAND ACROSS THE GOLDEN HORSESHOE**



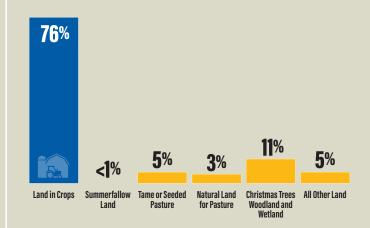


2016 Census Release - Agriculture

## **YORK REGION FARMS BY SIZE**

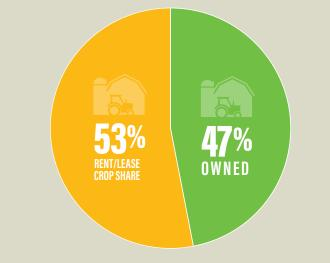


### **FARMLAND USES IN YORK REGION**



**53 PER CENT** OF ALL YORK REGION FARM LAND IS RENTED

## YORK REGION FARMLAND TENURE



# YORK REGION FARMS BY INDUSTRY

### 22% 159 FARMS **16%** 15% 15% 14% **111 FARMS 106 FARMS** 3% **104 FARMS** 3% 3% **98 FARMS** 1% 8% <1% 25 FARMS 20 FARMS 19 FARMS 11 FARMS **58 FARMS** 1 FARM Other Animal Greenhouse, **Oilseed** & Other Crop Vegetable **Beef Cattle Dairv Cattle** Fruit & Nut Poultry & Egg Sheep & Goat Hog & Pig & Milk Production Nurserv & **Grain Farming** Farming & Melon Ranching & Tree Farming Production Farming Farming Floriculture Farming Farming Production

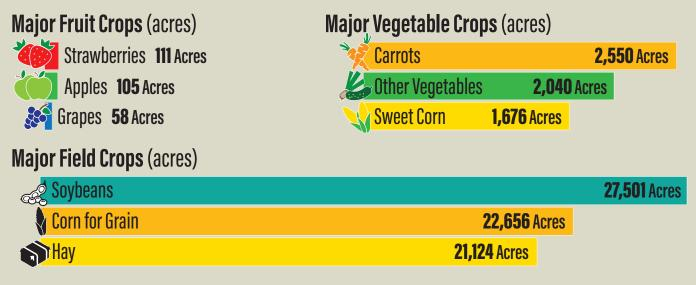


### VALUE (\$) OF TOP COMMODITIES In York Region

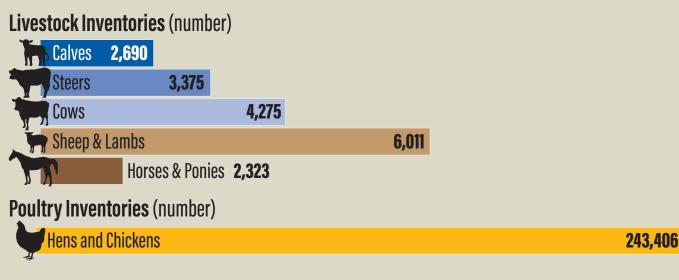
Fruits & Vegetables	\$74.84M
Floriculture & Nursery \$25.11M	
Sod \$16.39M	
Other crops and livestock \$13.11M	
Corn \$9.9M	
Soybeans \$9.38M	
Dairy \$8.05M	
Potatoes \$4.95M	
Program payment \$4.63M	
Sheep and Lambs \$1.71M	

Source: 2016 Census of Agriculture and Strategic Policy Branch, OMAFRA

## 2016 YORK REGION TOP THREE MAJOR VEGETABLE, FRUITS AND FIELD CROPS



## **2016 YORK REGION LIVESTOCK AND POULTRY INVENTORIES**



## **DID YOU KNOW?**

- In 2016, 51 farms in York Region (7 per cent) reported using solar panels or wind turbines to generate renewable energy
- In 2016, **140 farms** in York Region (20 per cent) reported selling directly to consumers, most of them selling unprocessed agricultural produces, mainly through farm gate sales, stands and kiosks
- 61 per cent of farm operators in York Region were 55 years of age and over in 2016
- York Region produced 375,257 dozens of eggs in 2016, an increase of 22 per cent from 2011

**Gross Farm Receipts** are defined as farm cash receipts measuring the gross revenue of farm businesses in 2016 dollars including sales of crops, livestock products and program payments.

For questions, please contact Long Range Planning at paul.bottomley@york.ca or 1-877-464-9675 ext. 71530 For accessible formats or communication support, please contact Corporate Communications at 1-877-464-9675 ext. 71234

