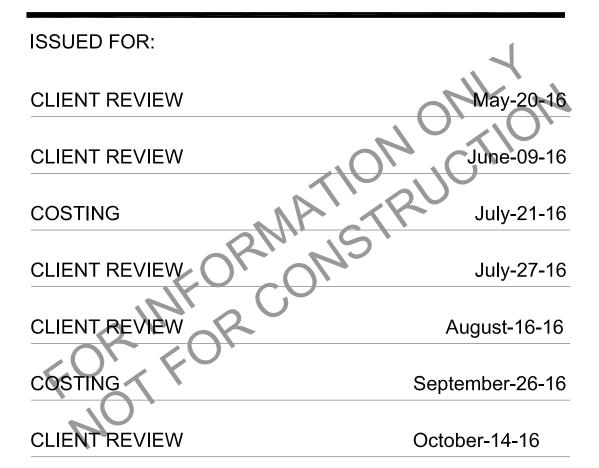


SHRUB PLANTING
WATER FEATURE
PROPOSED ACCENT TRE
PROPOSED TYPICAL TRE
EXISTING TREE
TYPICAL BENCH

DIALOG

VAUGHAN BUILDING BRIDGES



METRIC

THIS DRAWING IS COPYRIGHTED AND MUST NOT BE USED, REPRODUCED, OR REVISED WITHOUT WRITTEN PERMISSION. ALL DIMENSIONS ARE IN MILLIMETERS UNLESS OTHERWISE NOTED. VERIFY DIMENSIONS. DO NOT SCALE THIS DRAWING.

REPORT INCONSISTENCIES AND OMISSIONS TO THE CONSULTANT FOR CLARIFICATION BEFORE COMMENCING WITH THE WORK. DEVIATIONS FROM THE CONTRACT DOCUMENTS WITHOUT WRITTEN APPROVAL FROM THE CONSULTANT ARE SUBJECT TO

URBAN DESIGN DIALOG[®] 1100, 2 BLOOR STREET EAST

TORONTO, ON, M4W 1AB Tel: (416)-996-0220 Fax: (416)-966-0223

CORRECTION AT THE CONTRACTOR'S EXPENSE.

SCALE

1:200



WOODBRIDGE AVENUE STREETSCAPE

DRAWN: KG, MT PLOT DATE: October-14-2016 CHECKED:

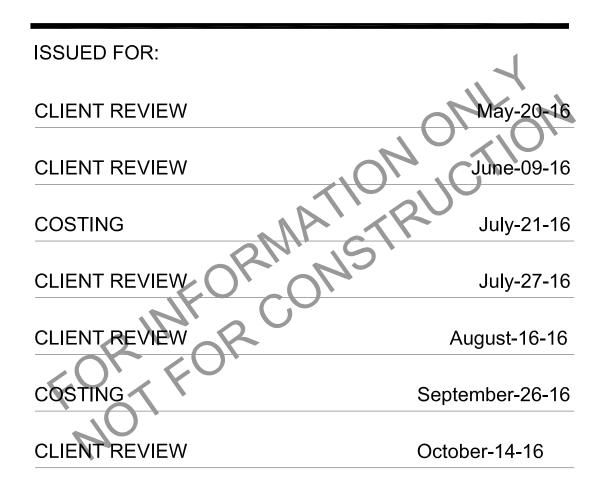
L1.01

1 OF 3



 PROPERTY LINE		PF
CONCRETE PAVING ON SIDEWALK	-	PF
CONCRETE PAVING FOR ON- STREET PARKING - BRUSHED FINISH - WITH MOUNTABLE CURB		Ε>
		T١
ENHANCED PAVING ZONE UNIT PAVERS		Cl
CROSSWALK UNIT PAVING		W "V
		W TA
BANDING DETAIL IN SIDEWALK AND PLAZA	(2007)	HI ST
DROP CURB W/ OPTION OF		HI W
TACTILE STRIP		BI
WOOD PAVING IN PLAZA AREA	۲	ST
	ATS	ΤF
 SOD	•	BC
		TF
SHRUB PLANTING	∇	E١
WATER FEATURE	(:8	Sŀ





METRIC

THIS DRAWING IS COPYRIGHTED AND MUST NOT BE USED, REPRODUCED, OR REVISED WITHOUT WRITTEN PERMISSION. ALL DIMENSIONS ARE IN MILLIMETERS UNLESS OTHERWISE NOTED. VERIFY DIMENSIONS. DO NOT SCALE THIS DRAWING.

REPORT INCONSISTENCIES AND OMISSIONS TO THE CONSULTANT FOR CLARIFICATION BEFORE COMMENCING WITH THE WORK. DEVIATIONS FROM THE CONTRACT DOCUMENTS WITHOUT WRITTEN APPROVAL FROM THE CONSULTANT ARE SUBJECT TO

URBAN DESIGN DIALOG[®] 1100, 2 BLOOR STREET EAST

TORONTO, ON, M4W 1AB

CORRECTION AT THE CONTRACTOR'S EXPENSE.

Tel: (416)-996-0220 Fax: (416)-966-0223

SCALE

1:200



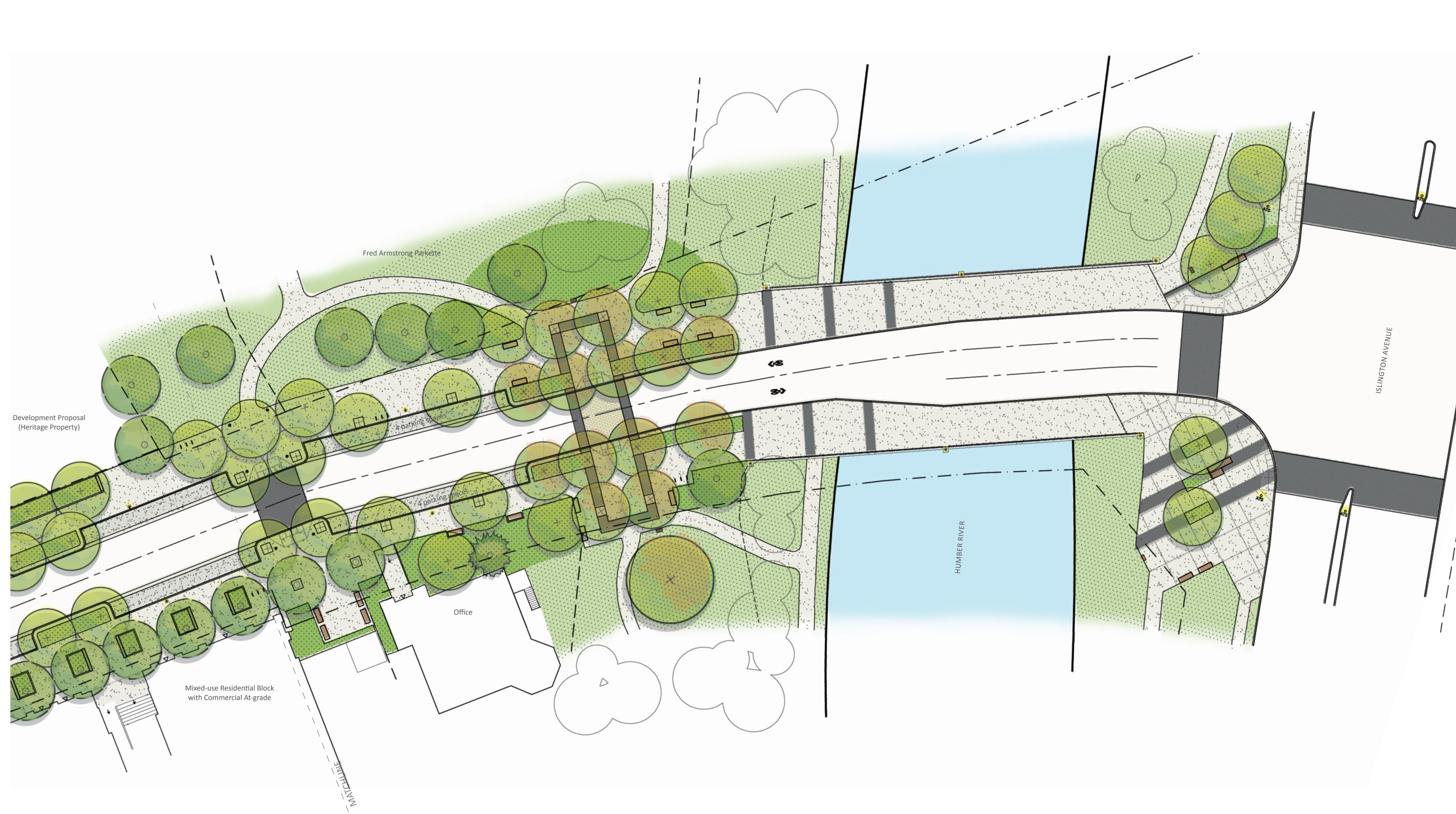
WOODBRIDGE AVENUE STREETSCAPE

DRAWN: KG, MT PLOT DATE: October-14-2016

CHECKED:

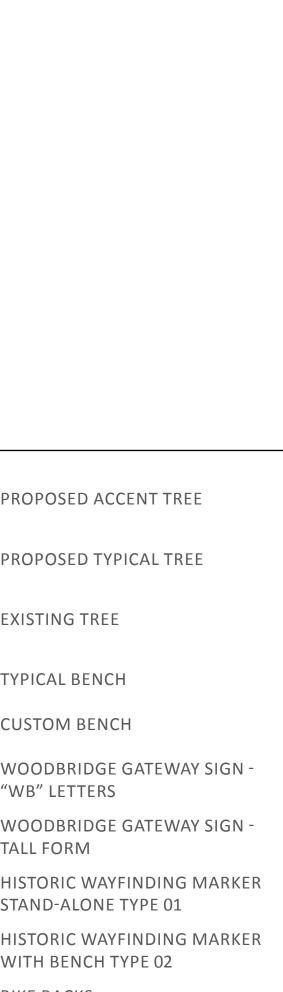
L1.02

1 OF 3



BLOCK E

	PROPERTY LINE	×	PROPOSED ACCENT
	CONCRETE PAVING ON SIDEWALK	•	PROPOSED TYPICAL
	CONCRETE PAVING FOR ON- STREET PARKING - BRUSHED		EXISTING TREE
	FINISH - WITH MOUNTABLE CURB		TYPICAL BENCH
	ENHANCED PAVING ZONE UNIT PAVERS		CUSTOM BENCH
	CROSSWALK UNIT PAVING		WOODBRIDGE GAT "WB" LETTERS
			WOODBRIDGE GAT
	BANDING DETAIL IN SIDEWALK AND PLAZA	6000	HISTORIC WAYFIND STAND-ALONE TYPE
	DROP CURB W/ OPTION OF		HISTORIC WAYFIND WITH BENCH TYPE (
	TACTILE STRIP	111	BIKE RACKS
	WOOD PAVING IN PLAZA AREA	۲	STANDARD LIGHT P
		ATS	TRAFFIC LIGHT
	SOD	•	BOLLARD
			TREE GRATE
	SHRUB PLANTING	∇	ENTRY TO BUILDING
	WATER FEATURE	(:8	SHARROW



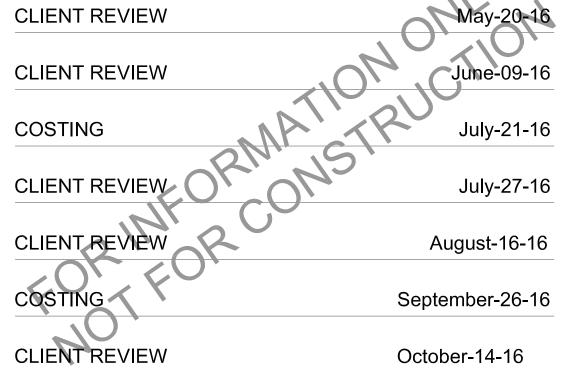
BIKE RACKS STANDARD LIGHT POLE

ENTRY TO BUILDING



BUILDING Bridges ISSUED FOR:

VAUGHAN



METRIC

THIS DRAWING IS COPYRIGHTED AND MUST NOT BE USED, REPRODUCED, OR REVISED WITHOUT WRITTEN PERMISSION. ALL DIMENSIONS ARE IN MILLIMETERS UNLESS OTHERWISE NOTED.

VERIFY DIMENSIONS. DO NOT SCALE THIS DRAWING. REPORT INCONSISTENCIES AND OMISSIONS TO THE CONSULTANT FOR CLARIFICATION BEFORE COMMENCING WITH THE WORK.

DEVIATIONS FROM THE CONTRACT DOCUMENTS WITHOUT WRITTEN APPROVAL FROM THE CONSULTANT ARE SUBJECT TO CORRECTION AT THE CONTRACTOR'S EXPENSE.

URBAN DESIGN DIALOG[®]

1100, 2 BLOOR STREET EAST TORONTO, ON, M4W 1AB

Tel: (416)-996-0220 Fax: (416)-966-0223

SCALE

1:200



WOODBRIDGE AVENUE STREETSCAPE

DRAWN: KG, MT PLOT DATE: October-14-2016

CHECKED:

L1.03

1 OF 3